

29-31 Richland St. Kingsgrove. Sydney NSW 2208 Australia Phone: 02 9554 9600 | Fax: 02 9554 9433

enquiries@domuslighting.com.au | www.domuslighting.com.au

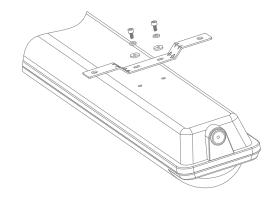
Date: May 22, 2023 10:20 AM

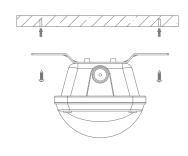
Installation Manual

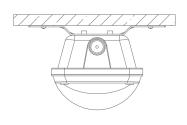
IMPACT

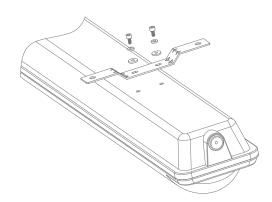
Specifications

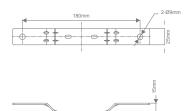
	IMPACT-60	IMPACT-120	
Power:	20W	40W	
CCT:	3000K/4000K/5000K	3000K/4000K/5000K	
Lumen (±5%):	2200lm/2400lm/2400lm	4800lm/5000lm/5000lm	
Dimmable:	No	IP Rating:	IP66
Input Voltage:	240V	IK Rating:	IK10
CRI:	≥80	Beam Angle:	120°
CCT (Switchable):	3000K-4000K-5000K	Lifespan:	50,000hrs











- -The lamp must be installed by professional electrician
 -Ensure the power supply is switched off before fitting this product

-Keep away from hot steam and corrosive gas